

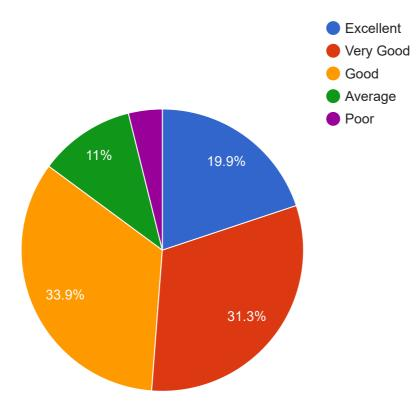
### GOVT KAMALA RAJA GIRLS PG AUTO. COLLEGE, GWALIOR

### STUDENT FEEDBACK REPORT 2018-2019

Feedback of the students was obtained among the student of the College in online mode through Web Form. The questionnaire consists of several facets of the teaching learning process. The questionnaire is based on the Likert type scale to give responses on a scale of 0-4, with the most positive response being rated as 4 and the most negative response being rated as 0. The result of this survey is based on the responses of the 2474 students.

Questions of survey are given below:

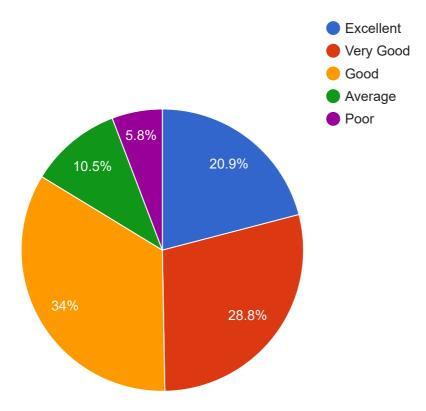
- Q.1 How was the attitude of the teachers towards students?
- Q.2 How well teachers presented lecture content in the class?
- Q.3 What is the assessment of facilities of self-financed courses by students?
- Q.4 How students opine towards functioning of Autonomous System?
- Q.5 What is the students opinion about Infrastructural Facilities in the college?
- Q.6 How satisfactory are the library services?
- Q.7 Available Laboratory facilities for the students?
- Q.8 Available sports facilities for the students?
- Q.9 How appropriate the students find the curriculum being taught?
- Q.10 How was the course content provided by the teachers?
- Q.11 Adequacy of the available computers for students?
- Q.12 Assessment of the behavior of the ministerial staff by students?
- Q.13 Level of satisfaction expressed towards organized extension lectures by the students?
- Q.14 Workshops/Training programs organized for the students in the college
- Q.15 What is students experience about Placement/support activities?
- Q.16 The College makes efforts towards organizing training programs for student's carrier?
- Q.17 How students rate presentation of guest faculty ?
- Q.18 Satisfaction derived by students from Hostel facility and Hostel mess
- Q.19 Are students satisfied with Grivanceredressal mechanism?
- Q.20 Are the available security measures satisfactory?
- Q.21 Are the available Parking facilities adequate?



#### Q.1 How was the attitude of the teachers towards students?

Excellent	492
Very Good	775
Good	839
Average	272
Poor	96
TOTAL	2474

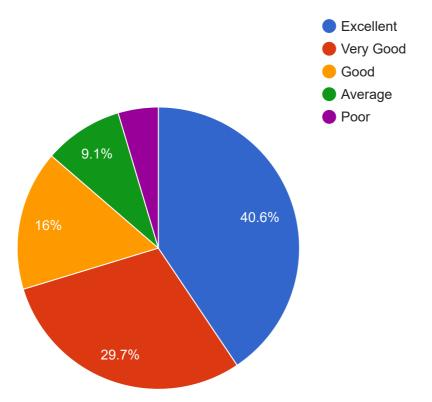
m. Du berg



#### Q.2 How well teachers presented lecture content in the class?

Excellent	518
Very Good	712
Good	841
Average	260
Poor	143
TOTAL	2474

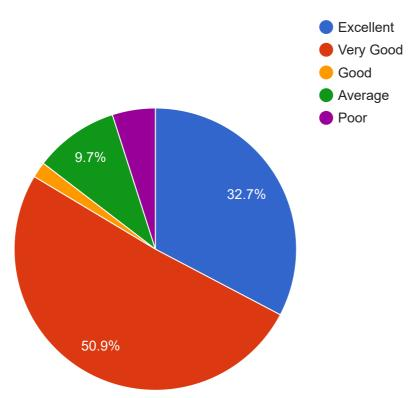
m. Du berg

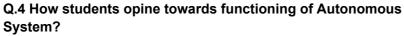


Q.3 What is the assessment of facilities of self-financed courses by students?

Excellent	1004
Very Good	735
Good	397
Average	224
Poor	114
TOTAL	2474

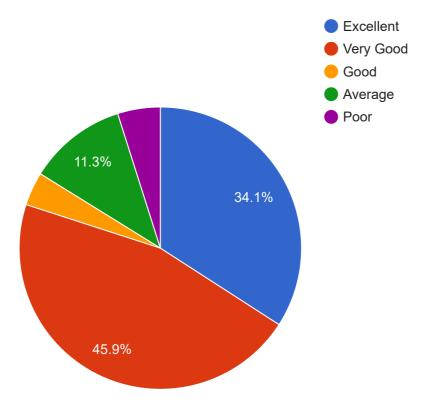
m. Du berg





Excellent	809
Very Good	1259
Good	45
Average	239
Poor	122
TOTAL	2474

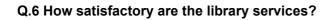
m. Du ber

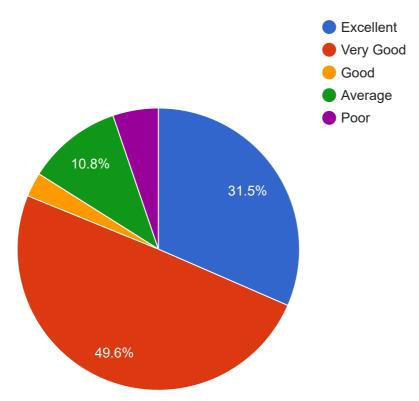


**Q.5 What is the students opinion about Infrastructural Facilities in the college?** 

Excellent	844
Very Good	1135
Good	95
Average	279
Poor	121
TOTAL	2474

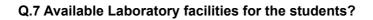
m. Du berg

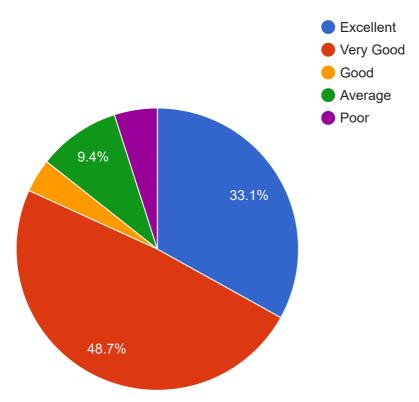




Excellent	780
Very Good	1228
Good	69
Average	268
Poor	129
TOTAL	2474

M. Du berg

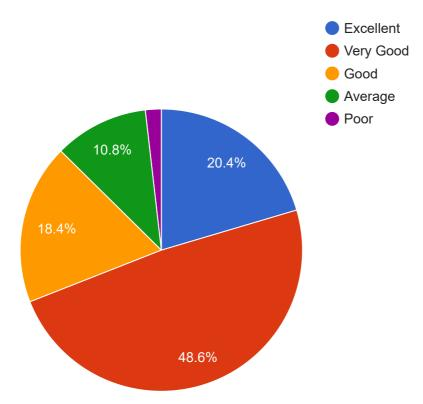




Excellent	818
Very Good	1206
Good	95
Average	233
Poor	122
TOTAL	2474

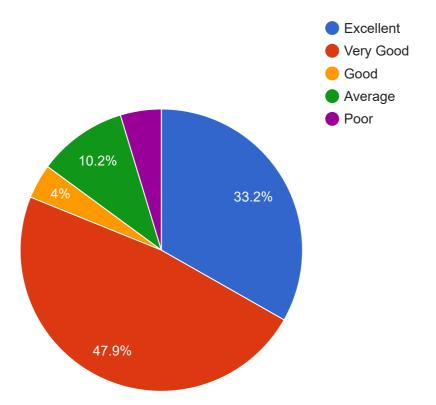
m. Du ber

#### Q.8 Available sports facilities for the students?



Excellent	505
Very Good	1203
Good	454
Average	267
Poor	45
TOTAL	2474

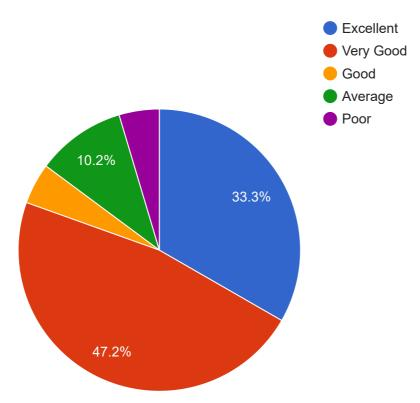
m. Du berg



#### Q.9 How appropriate the students find the curriculum being taught?

Excellent	822
Very Good	1185
Good	98
Average	253
Poor	116
TOTAL	2474

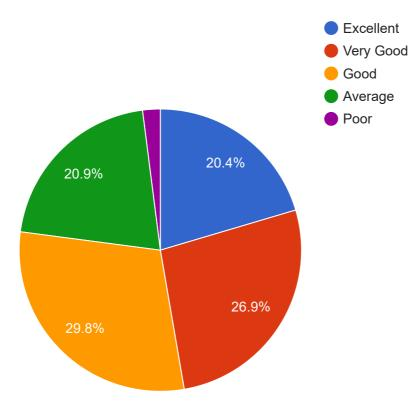
m. Du ber



#### Q.10 How was the course content provided by the teachers?

Excellent	824
Very Good	1167
Good	116
Average	253
Poor	114
TOTAL	2474

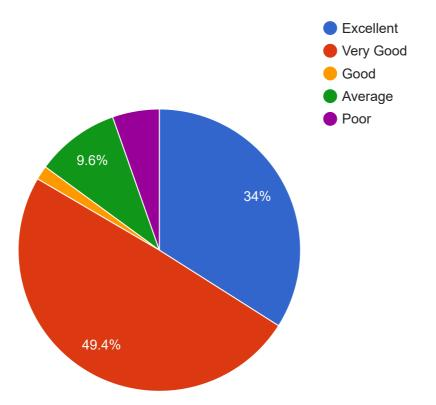
M. Du berg



#### Q.11 Adequacy of the available computers for students?

Excellent	505
Very Good	665
Good	737
Average	517
Poor	50
TOTAL	2474

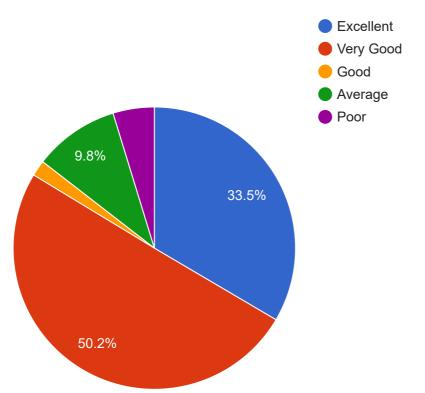
m. Du berg



#### Q.12 Assessment of the behavior of the ministerial staff by students?

Excellent	841
Very Good	1223
Good	40
Average	237
Poor	133
TOTAL	2474

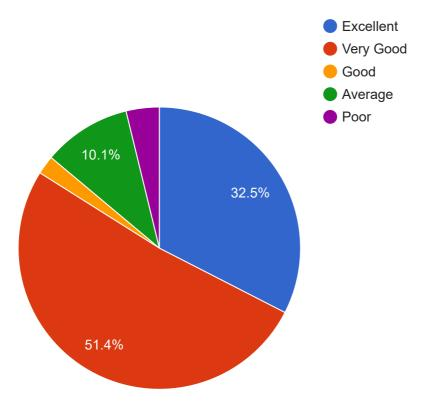
m. Du berg



# Q.13 Level of satisfaction expressed towards organized extension lectures by the students?

Excellent	828
Very Good	1242
Good	45
Average	242
Poor	117
TOTAL	2474

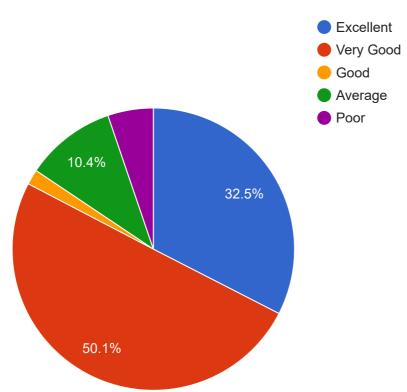
m. Du berg



Q.14 Workshops/Training programs organized for the students in the college

Excellent	805
Very Good	1272
Good	53
Average	250
Poor	94
TOTAL	2474

m. Du berg



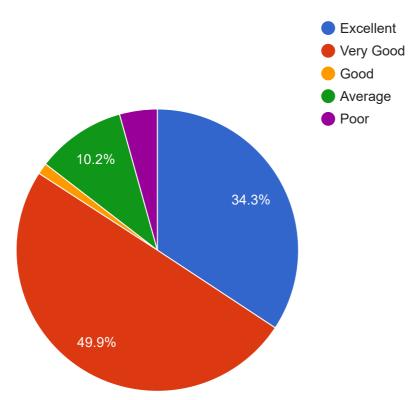
## Q.15 What is students experience about Placement/support activities?

Excellent	805
Very Good	1240
Good	43
Average	257
Poor	129
TOTAL	2474

m. Du berg

Excellent	822
Very Good	1229
Good	67
Average	236
Poor	120
TOTAL	2474

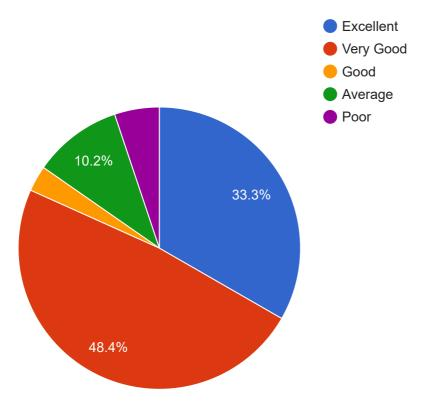




#### Q.17 How students rate presentation of guest faculty ?

Excellent	848
Very Good	1234
Good	32
Average	253
Poor	107
TOTAL	2474

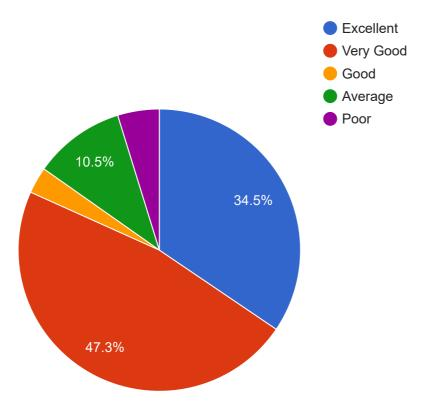
m. Du berg



Q.18 Satisfaction derived by students from Hostel facility and Hostel mess

Excellent	824
Very Good	1198
Good	73
Average	252
Poor	127
TOTAL	2474

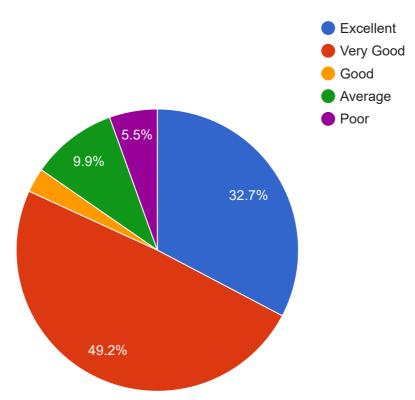
m. Du berg



#### Q.19 Are students satisfied with Grivanceredressal mechanism?

Excellent	853
Very Good	1169
Good	75
Average	259
Poor	118
TOTAL	2474

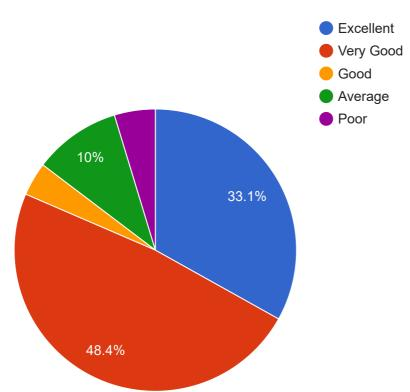
m. Du berg



#### Q.20 Are the available security measures satisfactory?

Excellent	809
Very Good	1216
Good	69
Average	244
Poor	136
TOTAL	2474

m. Du berg



#### Q.21 Are the available Parking facilities adequate?

Excellent	819
Very Good	1197
Good	95
Average	247
Poor	116
TOTAL	2474

m. Du berg