

### GOVT KAMALA RAJA GIRLS PG AUTO. COLLEGE, GWALIOR

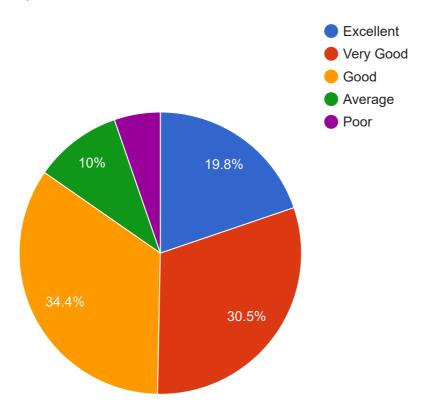
#### STUDENT FEEDBACK REPORT 2017-2018

Feedback of the students was obtained among the student of the College in online mode through Web Form. The questionnaire consists of several facets of the teaching learning process. The questionnaire is based on the Likert type scale to give responses on a scale of 0-4, with the most positive response being rated as 4 and the most negative response being rated as 0. The result of this survey is based on the responses of the 2043 students.

#### Questions of survey are given below:

- Q.1 How was the attitude of the teachers towards students?
- Q.2 How well teachers presented lecture content in the class?
- Q.3 What is the assessment of facilities of self-financed courses by students?
- Q.4 How students opine towards functioning of Autonomous System?
- Q.5 What is the students opinion about Infrastructural Facilities in the college?
- Q.6 How satisfactory are the library services?
- Q.7 Available Laboratory facilities for the students?
- Q.8 Available sports facilities for the students?
- Q.9 How appropriate the students find the curriculum being taught?
- Q.10 How was the course content provided by the teachers?
- Q.11 Adequacy of the available computers for students?
- Q.12 Assessment of the behavior of the ministerial staff by students?
- Q.13 Level of satisfaction expressed towards organized extension lectures by the students?
- Q.14 Workshops/Training programs organized for the students in the college
- Q.15 What is students experience about Placement/support activities?
- Q.16 The College makes efforts towards organizing training programs for student's carrier?
- Q.17 How students rate presentation of guest faculty?
- Q.18 Satisfaction derived by students from Hostel facility and Hostel mess
- Q.19 Are students satisfied with Grivanceredressal mechanism?
- Q.20 Are the available security measures satisfactory?
- Q.21 Are the available Parking facilities adequate?

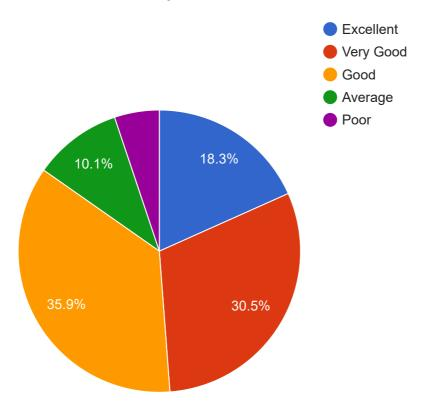
#### Q.1 How was the attitude of the teachers towards students?



Excellent	404
Very Good	624
Good	702
Average	205
Poor	108
TOTAL	2043

(Dr. K.S. Sengar)

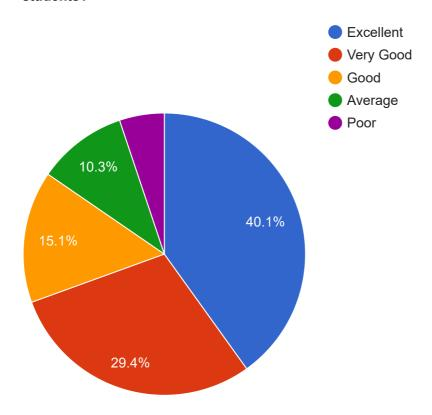
### Q.2 How well teachers presented lecture content in the class?



Excellent	374
Very Good	623
Good	734
Average	207
Poor	105
TOTAL	2043

(Dr. K.S. Sengar)

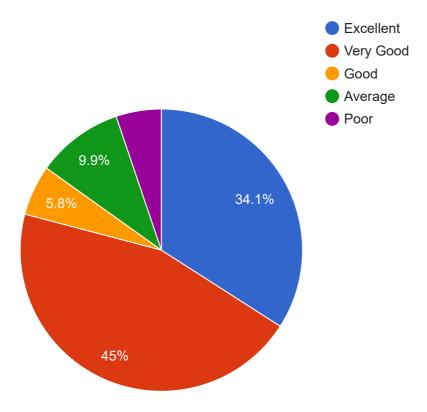
### Q.3 What is the assessment of facilities of self-financed courses by students?



Excellent	819
Very Good	600
Good	309
Average	210
Poor	105
TOTAL	2043

(Dr. K.S. Sengar)

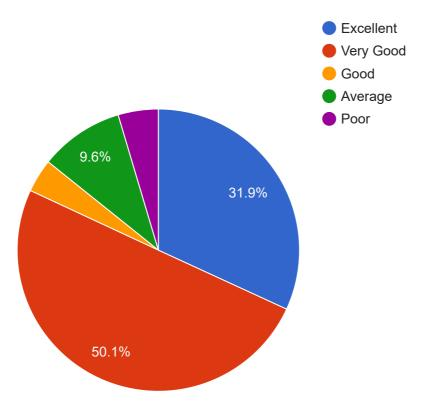
# Q.4 How students opine towards functioning of Autonomous System?



Excellent	696
Very Good	920
Good	118
Average	203
Poor	106
TOTAL	2043

(Dr. K.S. Sengar)

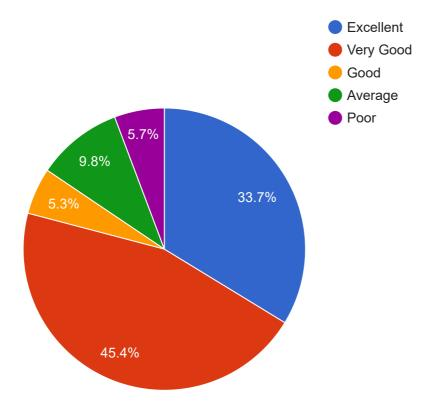
# Q.5 What is the students opinion about Infrastructural Facilities in the college?



Excellent	651
Very Good	1023
Good	78
Average	197
Poor	94
TOTAL	2043

(Dr. K.S. Sengar)

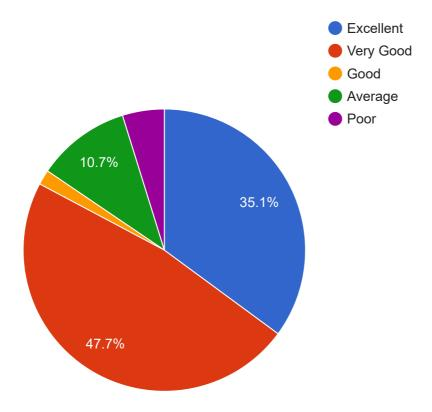
### Q.6 How satisfactory are the library services?



Excellent	689
Very Good	927
Good	109
Average	201
Poor	117
TOTAL	2043

(Dr. K.S. Sengar)

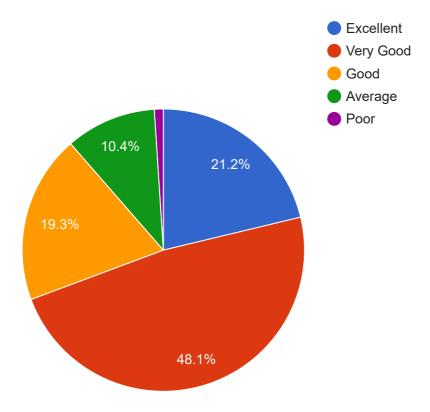
### Q.7 Available Laboratory facilities for the students?



Excellent	717
Very Good	974
Good	35
Average	219
Poor	98
TOTAL	2043

(Dr. K.S. Sengar)

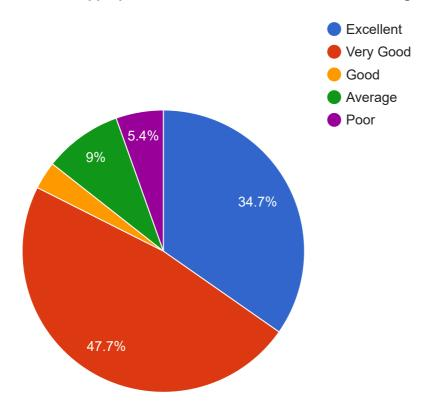
### Q.8 Available sports facilities for the students?



Excellent	434
Very Good	982
Good	394
Average	212
Poor	21
TOTAL	2043

(Dr. K.S. Sengar)

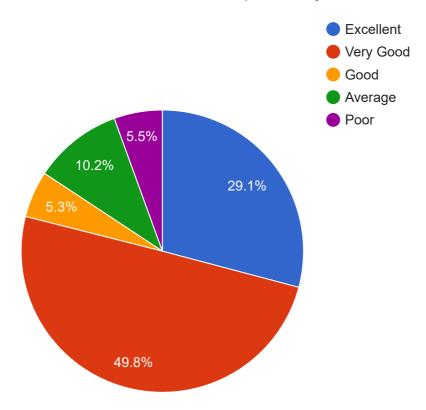
### Q.9 How appropriate the students find the curriculum being taught?



Excellent	709
Very Good	975
Good	65
Average	183
Poor	111
TOTAL	2043

(Dr. K.S. Sengar)

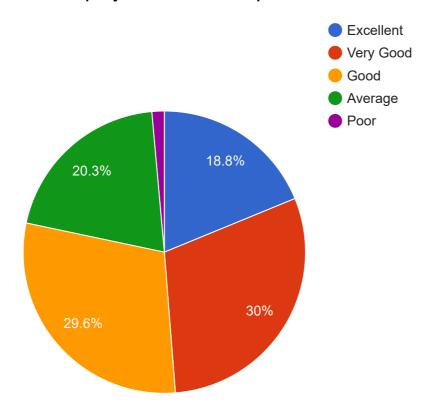
### Q.10 How was the course content provided by the teachers?



Excellent	595
Very Good	1018
Good	109
Average	208
Poor	113
TOTAL	2043

(Dr. K.S. Sengar)

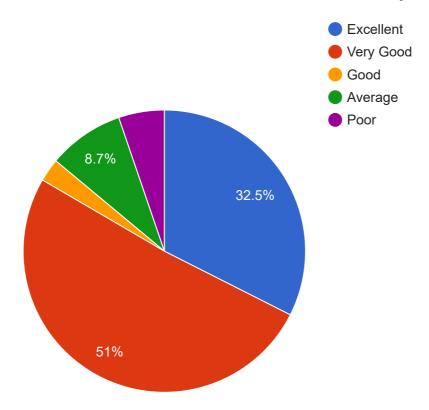
### Q.11 Adequacy of the available computers for students?



TOTAL	2043
Poor	29
Average	414
Good	604
Very Good	612
Excellent	384

(Dr. K.S. Sengar)

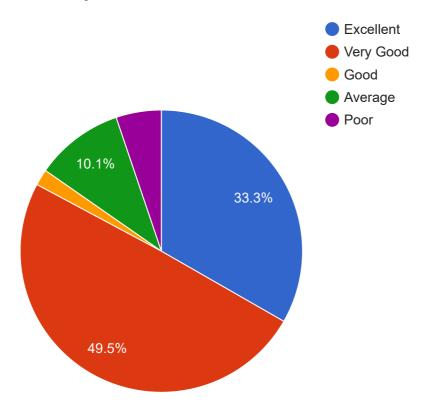
### Q.12 Assessment of the behavior of the ministerial staff by students?



TOTAL	2043
Poor	107
Average	178
Good	54
Very Good	1041
Excellent	663

(Dr. K.S. Sengar)

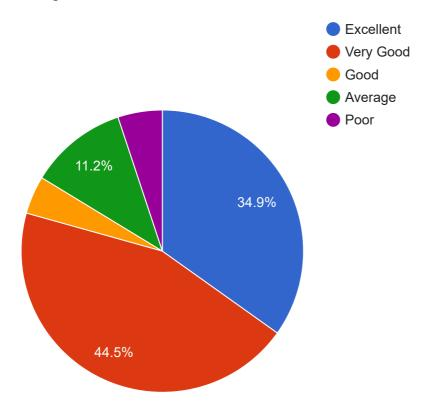
# Q.13 Level of satisfaction expressed towards organized extension lectures by the students?



Excellent	680
Very Good	1012
Good	38
Average	207
Poor	106
TOTAL	2043

(Dr. K.S. Sengar)

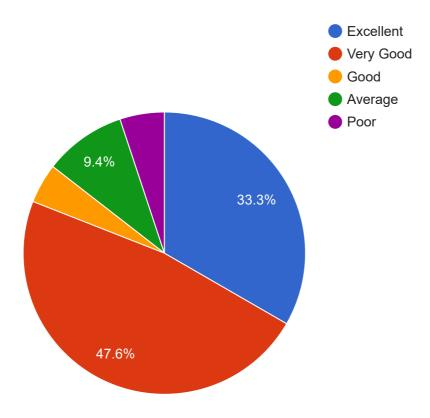
# Q.14 Workshops/Training programs organized for the students in the college



Excellent	712
Very Good	909
Good	89
Average	229
Poor	104
TOTAL	2043

(Dr. K.S. Sengar)

# Q.15 What is students experience about Placement/support activities?



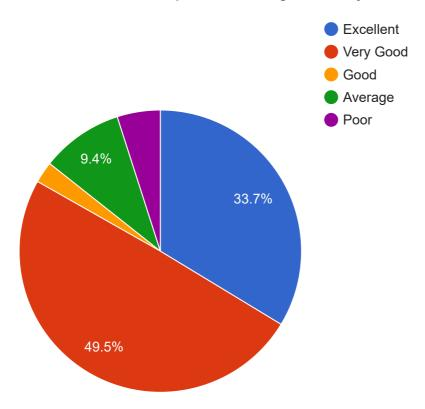
TOTAL	2043
Poor	104
Average	192
Good	93
Very Good	973
Excellent	681

(Dr. K.S. Sengar)

Excellent	638
Very Good	1058
Good	35
Average	207
Poor	105
TOTAL	2043

(Dr. K.S. Sengar)

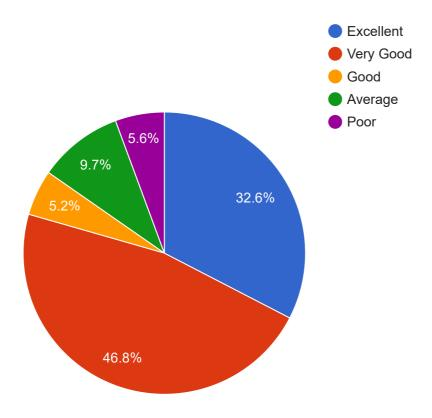
### Q.17 How students rate presentation of guest faculty?



Excellent	688
Very Good	1012
Good	50
Average	192
Poor	101
TOTAL	2043

(Dr. K.S. Sengar)

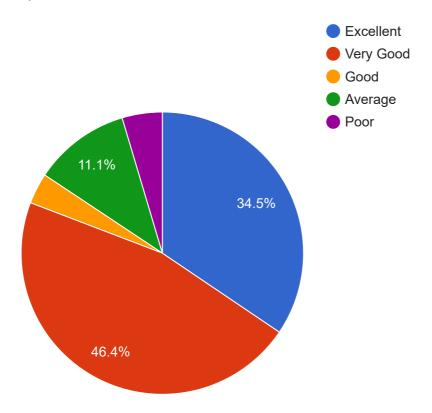
### Q.18 Satisfaction derived by students from Hostel facility and Hostel mess



Excellent	666
Very Good	957
Good	107
Average	198
Poor	115
TOTAL	2043

(Dr. K.S. Sengar)

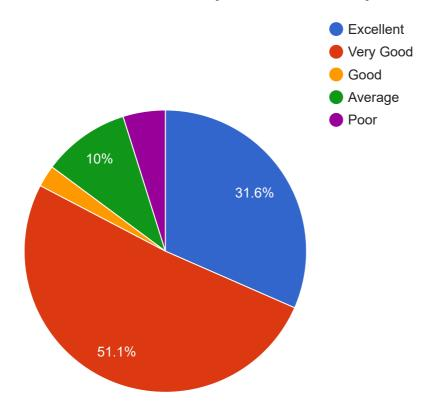
#### Q.19 Are students satisfied with Grivanceredressal mechanism?



Excellent	704
Very Good	947
Good	72
Average	226
Poor	94
TOTAL	2043

(Dr. K.S. Sengar)

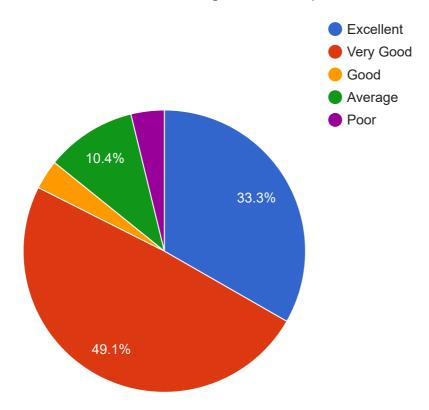
### Q.20 Are the available security measures satisfactory?



Excellent	645
Very Good	1044
Good	51
Average	204
Poor	99
TOTAL	2043

(Dr. K.S. Sengar)

### Q.21 Are the available Parking facilities adequate?



Excellent	680
Very Good	1004
Good	69
Average	212
Poor	78
TOTAL	2043

(Dr. K.S. Sengar)